

# An MCNP-Based Tool for Polychromatic X-Ray CT With Applications to Advanced Algorithm Development and Verification Christopher Mutzel, Oguz Semerci, Eric L. Miller

#### Abstract

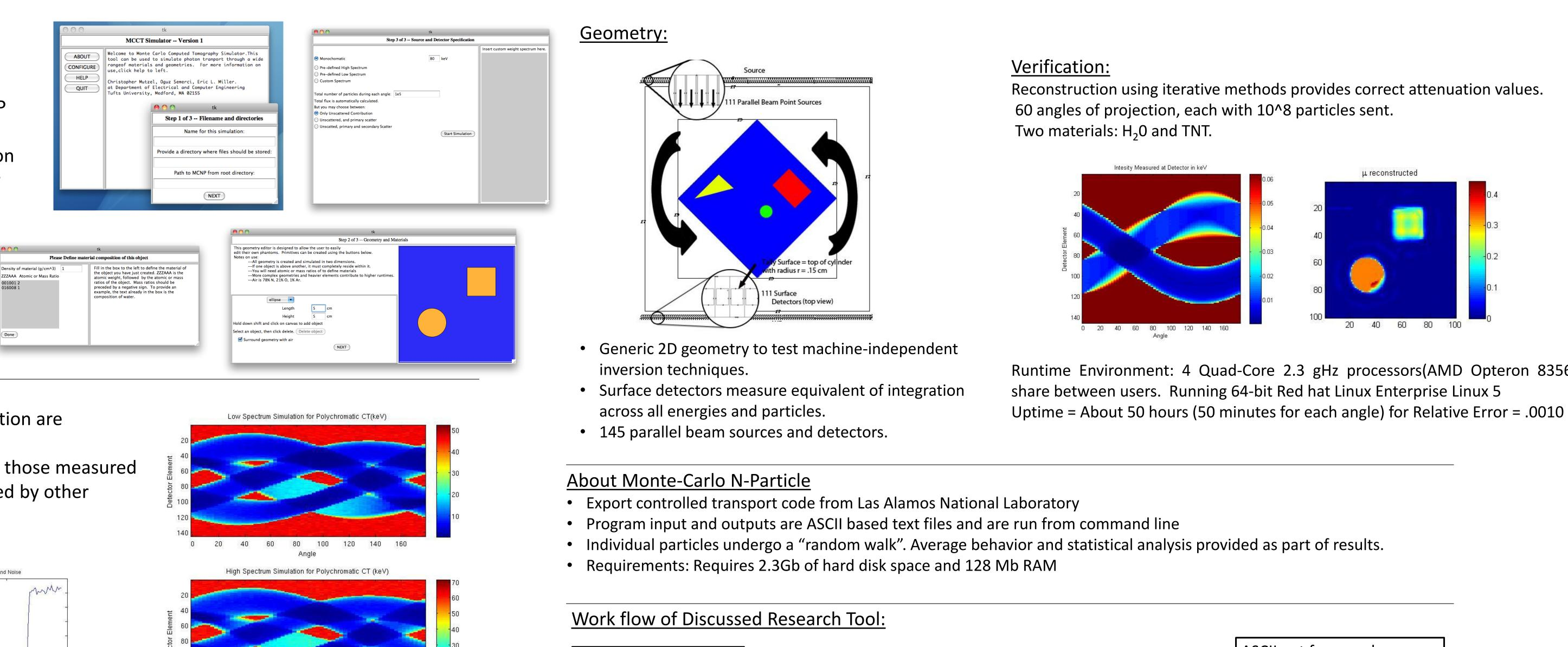
The aim of this work is to aid the current progress in image formation algorithms for X-Ray CT used in luggage screening applications. We provide a user-friendly access to MCNP, a useful but complex Monte-Carlo particle transport code available from the Department of Energy. Previous research has shown that this program can be used to accurately simulate the behavior of photons more realistically than deterministic methods. This research tool allow users to define their own sample geometries using primitive shapes and materials using atomic or mass compositions. It will enable selection of critical runtime parameters including energy spectra, number of particles, and tally considerations. A user may choose to bin tallies based on the number of collisions a photon has undergone during transport, a useful value when scatter is considered. Tests with simple geometries and well-defined materials show that this tool can be used to validate stateof-the-art reconstruction techniques.

#### Relevance

- Validation of image formation algorithms requires either complex simulation tools or access to proprietary specifications and calibration methods for industrial scanners
- Deterministic methods fail to accurately simulate inconsistences such as beamhardening, partial volume effect, and scatter.
- Challenges:
  - Scanner information is very difficult to obtain for academic research.
  - Existing simulation codes exist but are very complex requiring months to learn.
- Our goal is to provide a user-friendly, visual interface to the MCNP code designed specifically for generation of data sets for validation of luggage-screening image formation methods.
- Advances F3 through Thrust area development of methods to optimize the entire detection system.
- Comparison of results with known values shows accurate physics treatment and noise simulation.

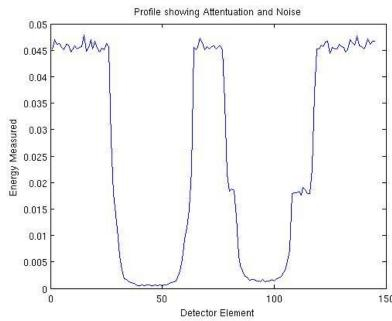
User friendly Research Tool: Geometry, materials, and settings are easily defined without knowledge of MCNP code or its complexities. User may run their simulation using a GUI interface, rather than the command line. Standards values such as characteristic X-Ray spectrums are provided.

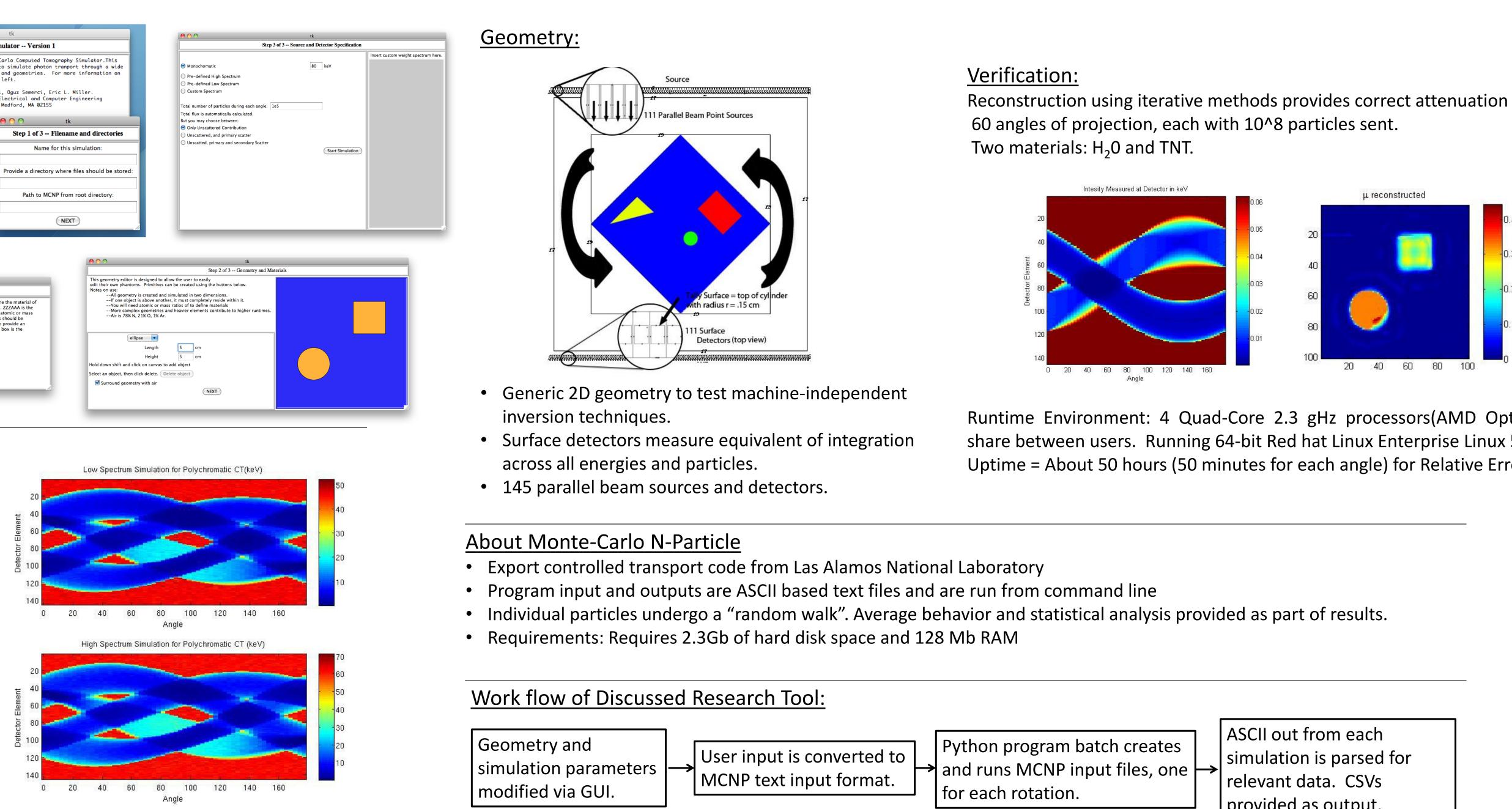
christopher.mutzel@tufts.edu, oguz.semerci@tufts.edu, elmiller@tufts.edu



Quantitative Results:

- Physics of photon interaction are mimicked by MCNP.
- 2D profiles compare with those measured experimentally as provided by other research.





### Accomplishments Through Current Year

- Framework including source and detector elements, and rotational geometry developed. Validation of output through comparison with known results verified ability of MCNP to achieve desired results.
- Shift from command line to graphical user interface in early December 2010.

#### Future Work

Comparison of output results with industrial machines would allow significant progress to be made in further verifying generated data. More work must be done to ensure that scatter accurately models real-life interactions. GUI will be expanded to include more options for better usability.

## Technical Approach

### **Opportunities for Transition to** Customer

This research creates an opportunity for researchers to access a more accurate simulation method than previously available. Its use will contribute to better threat detection methods in the luggage screening process.

#### **Open Source**

Once finished, the tool described in this research will be open source. Its use and documentation will be available for free download. Users will need to obtain a copy of MCNP1.5, which is export controlled by the US Department of Energy.

#### Publications Acknowledging DHS Support

Christopher Mutzel, Oguz Semerci, Eric L. Miller, "A Simulation Tool for Parallel-Beam Computed-Tomography Based on MCNP", student poster presentation at Research2Reality RICC 2010, DHS ALERT Center of Excellence and Gordon Center for Subsurface Sensing and Imaging, Northeastern University, Boston, MA, Oct 17 2010.

[1] X-5 Monte Carlo Team, "MCNP – A General Monte Carlo N-Particle Transport Code, Version 5, Volume I: Overview and Theory," Los Alamos National Laboratory, 2009. [2] F. Inanc. "Analysis of X-Ray and Gamma Ray Scattering Through Computational Experiments," Journal Nondestructive Evaluation, Vol. 18, No. 2, pg 73-82, Dec. 1999. [3] F. Brown. "Fundamentals of Monte Carlo Particle Transport," LANL, Los Alamos, CA, LA-UR-05-4983, Aug. 2000. [4] T. Goorley, D. Olsher, "Using MCNP5 for Medical Physis Applications," American Nuclear Society Topicol Meeting, Chatanooga, TN, Aug. 17-21, 2005. [5] W. Xie, "Simulation of X-Ray Imaging Systems For Luggage Inspection," M.S. Thesis, Bradley Dept. of Elect. Eng., Virginia Polytechnic Inst. and State Univ., Blacksburg, VA, Nov. 1995.

[6] J. Weigert, "Scattered Radiation in Cone-Beam Computed Tomography: Analysis, Quantification, and Compensation," Ph.D Thesis, Electrical Engineering and Information Technology, RWTH Aachen University, Aachen, Germany, May 2, 2007. [7] M. Johill, "MCNP Simulations for Standoff Bomb Detection Using Neutron Interrogation," M.S. Thesis, Dept. of Mech. and Nuc. Eng. Kansas State Univ., Manhattan, Kansas, 2009.



Runtime Environment: 4 Quad-Core 2.3 gHz processors(AMD Opteron 8356)

provided as output.

#### **Other References**